

Date: 02/03/2020

signatures

investigation report

Report Name:	Together Forged PM steels (sample 2)		
Report Number:	MUE 19231		
Customer Supplier:	Zapp Precision Metals		
Main application:			
Material:	unknown	Dimension:	sample 2
inspection lot:		Production order:	
Melt:			
Summary and Conclusion:	For an investigation forged pattern was filed. each forged documents are studied in this pattern such as Hardness measurements are carried out on the individual layers. For the metallographic investigation of the material was prepared in the micrograph. In the middle of the sample had a broad layer (seam) is composed of a PM steel with numerous carbides in a martensitic matrix, see Figure 9. From the PM layer sequentially light and dark layers (thin layers) are starting to see, see Figures 3 to 8. The first light location in the transition zone very contains many matrix Carbide (Figure 10), which decrease up to the edge. The matrix appears ferritic with precipitates on the grain boundaries, see Figures 12, 13 and 15, which are present independently of the coating layer uniform pronounced. The subsequent dark layer has the appearance of a martensitic structure, see Figure 11, which has with increasing distance to an increasing content PM-position brighter acicular structures probably austenite (Figure 14). To the material, the hardness of the individual layers was measured. This hardness testing could not be performed in compliance with standards,		

This report may be reproduced in full. The shortened or partial reproduction and publication is not permitted without prior written permission.

Gez .: Dominic Lococciolo

Report Number: 19231 MUE Customer / Supplier: Zapp Precision Metals 1.10

Signed .: Dr. Sedat Güler






Illustration:

Etching:

Cut-No .:

Sample Location:

Remarks

Pattern overview Sample 2




Illustration: Etching:

Cut-No .:

Sample Location:

2.10

Remarks

Pattern overview Sample 2




 Illustration:
 3

 Etching:
 nital

 Cut-No.:
 6303

 Sample Location:
 cross section

Remarks:

Parent material

_unterschiedliche bright layers




 Illustration:
 4

 Etching:
 nital

 Cut-No.:
 6303

 Sample Location:
 cross section

Remarks:

Parent material

_unterschiedliche bright layers



 Illustration:
 5

 Etching:
 nital

 Cut-No.:
 6303

 Sample Location:
 cross section

Remarks

_OBEN: bright different layers

_unten: PM Location




 Illustration:
 6

 Etching:
 nital

 Cut-No.:
 6303

 Sample Location:
 cross section

4.10

Remarks

_unten: bright different layers

_OBEN: PM-capable recognizable diffusion zone



Illustration:

Etching: Recipe 104 (ASTM

E407)

Cut-No .: 6303

Sample Location: cross section

Remarks:

Parent material

_Übersicht of the different layers




Illustration:

Cut-No .:

Etching: Recipe 104 (ASTM

E407) 6303

Sample Location: cross section

Remarks:

Overview:

_from bottom to top: PM-zone -> carbide-light situation -> Martensitlage -> ...

Report Number: 19231 MUE Customer / Supplier: Zapp Precision Metals 5.10




Illustration:

Etching: Recipe 104 (ASTM

E407)

Cut-No .: 6303

Sample Location: cross section

Remarks:

PM Location:

_Carbide in martensitic matrix




Illustration:

Etching: Recipe 104 (ASTM

E407)

Cut-No .: 6303
Sample Location: cross section

Remarks:

Transition area PM

_erste carbide-rich light layer

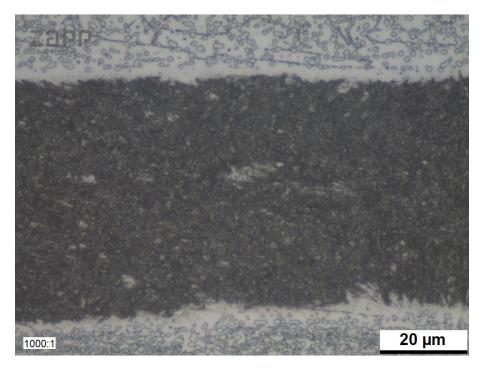


Illustration:

Etching: Recipe 104 (ASTM

E407)

Cut-No .: 6303

Sample Location: cross section

Remarks:

_erste martensitic location




Illustration:

Cut-No .:

Etching: Recipe 104 (ASTM

E407) 6303

Sample Location: cross section

Remarks:

_zweite bright location

_weniger Carbide as a prime location

Report Number: 19231 MUE Customer / Supplier: Zapp Precision Metals 7.10




Illustration:

Etching: Recipe 104 (ASTM

E407)

Cut-No .: 6303

Sample Location: cross section

Remarks

_dritte bright location

_Gehalt of carbides decreases




Illustration:

Etching: Recipe 104 (ASTM

E407)

Cut-No .: 6303
Sample Location: cross section

Remarks

_martensitische location in the edge area

_helle needle structure recognizable

Report Number: 19231 MUE Customer / Supplier: Zapp Precision Metals 8.10




Illustration:

Etching: Recipe 104 (ASTM

E407)

Cut-No .: 6303

Sample Location: cross section

Remarks

_helle position in the edge area

_geringer carbide




Illustration:

Cut-No .:

Etching: Recipe 104 (ASTM

E407) 6303

Sample Location: cross section

Remarks:

Parent material

_Lagen with hardness indentations






Illustration:

Etching: Recipe 104 (ASTM

E407)

Cut-No .: 6303

Sample Location: cross section

Remarks:

Parent material

_ Layers with hardness indentations